
# AFRICAN JOURNAL OF EDUCATIONAL MANAGEMENT

ISSN 0795-0065 Volume 15, No. 1 JAN. 2013



A PUBLICATION OF THE DEPARTMENT OF EDUCATIONAL MANAGEMENT UNIVERSITY OF IBADAN.

# AFRICAN JOURNAL OF EDUCATIONAL MANAGEMENT

ISSN 0975 - 0065

Volume 15, No. 1 January 2013

A JOURNAL OF THE DEPARTMENT OF EDUCATIONAL MANAGEMENT, UNIVERSITY OF IBADAN

# EDITORIAL BOARD

Femi Akinwumi S. O. Adedeji MobolajiOgunsanya Joel B. Babalola J. I. Nwankwo Adeola O. Jaiyeoba B. O. Emunemu David Olaniyan A. O. Ayeni

# INTERNATIONAL BOARD Gabriel OlubunmiAlegbeleye,

Dept. of Lib., Archival & Information Studies University of Ibadan, Nigeria.

#### John Hunt,

Southern Illnois University, Edwardsvilles (SIUE), Illnois, 6202, U.S.A.

#### YaanAnkomah,

Institute of Educational Planning & Administration, University of Cape Coast, Cape Coast, Ghana,

## J. O. Olambo,

Dept. of Educational Administration, Planning & Curriculum, Kenyatta University, Nairobi, Kenya.

- Editor in Chief
- Editor
- Member
- >>
- ,,,
- ,,

- ,,

Michael Omolewa, UNESCO Paris, France

### John Morgan,

UNESCO Centre for Comparative Educational Research (UCCER) University of Nottingham, U. K.

#### J.C.S. Musaazi,

East African Institute of Higher Education Studies & Development, Makerere University, Kampala, Uganda



HIS LINEAGE PUBLISHING HOUSE GSM: 0803 3596 818 E-mail: awemakin@gmail.com

# **Table of Contents**

Students' Attitudinal Characteristic and Academic Performance in Distance Learning Programmeat The University of Ibadan, Ibadan. Segun Olugbenga Adedeji & Maruff Akinwale Oladejo

Validation of Learning Hierarchy of Instructional Content on Bearing in Mathematics Joshua O. Adeleke

Pattern and Health Impact of Solid Waste Management on Residents in Atiba Local Government Area of Oyo State Baba Dare A.; Oguntunji O. I.; Ajadi M.T.; Gimbason M. D. & Eric Iyobo. O.

Quality of Work Life as Predictor of Perceived Employee's Job Commitment in the Food and Beverage Industry in Lagos State, Nigeria. Bankole, A. R. & Akanji, T A,

Fund Utilisation as Determinants of Students' Academic Performance among Public Universities in Nigeria Ojo, Samuel Ojanivi

Gender Stereotype as a Determinant of Perceived Teachers' Leadership Behaviour Obadara, Olabanji E. & Olaniyan, David A.

Attitude towards Left-Handedness as Perceived By Selected Secondary School Students in Kogi State Durosaro I. A. & Dada M. F.

Sexual Harassment in the Nigerian Tertiary Institutions: Suggested Policy Solutions S. O. Odekunle & W. O. Akerele 41

55

1

23

69

85

99

111

Peer –Group Influence on Rural Development Programmes in Nigeria	
Yemisi Lydia Olaleye	127
Higher Institutions' Physical Education Teachers and Coaches Perception Of Athletes' Health Indices For Performance in Sports	
Oyerinde, O.O, Dominic, O.L, Shehu, R.A & Ibraheem, O.T.	143
Public-Private Partnership and Academic Staff Productivity in Nigerian Universities.	
Akinwumi, Femi Sunday & Okeke Emeka Paul	157
Examination Malpractice: Implications for Quality Secondary Education in Nigeria	
O. J. Abiodun- Oyebanji	175
Secondary School Science Laboratory Accidents: Who Is Liable?	
James, Timothy	187
Access Gaps in University Education in Nigeria Ismail Adesina Raji	201
Strategies for the Implementation of Early Childhood Education Policy in Nigeria	
Sofoluwe, Abayomi Olumade	215
Gender, Age, Academic Level and Department as Correlates of Students' Perceptions of Social	
Networking as Learning Tool Adedoja, Gloria Olusola & Olasunkanmi, Israel Abayomi	231

# VALIDATION OF LEARNING HIERARCHY OF INSTRUCTIONAL CONTENT ON BEARING IN MATHEMATICS

Joshua O. Adeleke

Institute of Education, University of Ibadan, Nigeria. E-mail: joadeleke@yahoo.com

## Abstract

Facing Sequencing of Instructional content is one of the major problems mathematics teachers are encountering in schools. Attempt was made to review literature on the identified problem. Sufficient research findings revealed that there are substantial evidences to support the general theory of the hierarchical structure of knowledge. A learning hierarchy for teaching Bearing and distances in Senior Secondary School was constructed. Based on the hypothesized ordering of the nine subunits (eight Cognitive Entry Characteristics--CEC and one criterion task), a diagnostic test was constructed to assess mastery of each of the eight units in the hierarchy and Summative test (Mathematics Achievement Test-MAT) was constructed to assess the mastery of the criterion task. The reliability coefficient (r) and difficulty level (p) of MAT are 0.80 and 0.4 respectively. The nine instruments were administered to Four hundred and hinety two SS 3 students selected through multistage random sampling technique from public co-educational secondary schools in three of the five local government areas in Ibadan Metropolis. The hierarchical orderings of the nine subtasks (eight CEC and one Criterion task were generated in flow-chart form. Task analysis was basically used to establish links among units and criterion task. A correlation analysis technique was used to determine the indices of agreement of each pair of units as well as pair of each unit with criterion task. All the indices (r) were significant at 0.05 alpha level, hence all the subunits in the hierarchy were retained. It is sufficient to recommend for the entire practicing mathematics teacher that adequate sequencing of instructional objectives to reveal the prerequisite subtasks is an adequate procedure for enhancing better achievement in any mathematics topic.

**Key Words:** Validation, Learning Hierarchy, Instructional Content, Bearing In mathematics and Cognitive Entry Characteristics

# Background.

Sequencing instructional content is a fundamental issue in mathematics teaching and in geometry in particular. A team of Dutch educators, Pierre van Hiele and Dina van Hiele-Geldof, cited in (Mason 2005) took note of the difficulties that their students had in learning geometry. These observations led them to develop a theory involving levels of instruction in geometry that students pass through as they progress from merely recognizing a figure to being able to write a formal geometric proof. Their theory explains why many students encounter difficulties in geometry as a major subject in college mathematics, especially with formal proofs. Mason, (2005) believed that writing proofs requires thinking at a comparatively high level, and that many students need to have more learning experiences at lower levels before learning formal geometric concepts. According to Hieles (1982) cited in Mason (2005), there are five levels, which are sequential and hierarchical. They are:

**Level 1 (Visualization):** Students recognize figures by appearance alone, often by comparing them to a known prototype. The properties of a figure are not perceived. At this level, students make decisions based on perception, not reasoning.

Level 2 (Analysis): Students see figures as collections of properties. They can recognize and name properties of geometric figures, but they do not see relationships between these properties. When describing an object, a student operating at this level might list all the properties the student knows, but not discern which properties are necessary and which are sufficient to describe the object.

**Level 3 (Abstraction)**: Students perceive relationships between properties and between figures. At this level, students can create meaningful definitions and give informal arguments to justify their reasoning. Logical implications and class inclusions, such as squares being a type of rectangle, are understood. The role and significance of formal deduction, however, is not understood.

## Joshua O. Adeleke

Level 4 (Deduction): Students can construct proofs, understand the role of axioms and definitions, and know the meaning of necessary and sufficient conditions. At this level, students should be able to construct proofs such as those typically found in a high school geometry class.

Level 5 (Rigor): Students at this level understand the formal aspects of deduction, such as establishing and comparing mathematical systems. Students at this level can understand the use of indirect proof and proof by contrapositive, and can understand non-Euclidean systems.

In addition to this, Clements and Battista (1992) proposed the existence of Level 0, which they call *pre-recognition*. Students at this level notice only a subset of the visual characteristics of a shape, resulting in an inability to distinguish between figures. They gave an example that they may distinguish between triangles and quadrilaterals, but may not be able to distinguish between a rhombus and a parallelogram. If ability to differentiate among symbols serves as entry behaviour (Cognitive entry Characteristic) to a learning task then difficulty is bound to set in.

Cognitive entry Characteristics refer to pre-requisite learning needed by a learner for a particular learning task. Bloom(1976) explains that learning Hierarchy does not only include specific knowledge and skills needed, but also more general cognitive skills and abilities that enable the learner achieve meaningfully in a particular learning task. Ovedeji (1987) carried out an empirical study where he used 121 form four Nigerian Secondary School Students to find the effect of Sequencing instruction after a validated learning hierarchy on Students' learning outcome. In tune with Bloom's (1976) proposition, he ensured that most students attained mastery of any given task before proceeding to the next related higher task on the hierarchy. His instructional content was school certificate algebra. He tested his hypothesis at 0.05 level of significance. He found that the experimental group on which the validated hierarchy was used showed superior cognitive learning outcomes in acquisition of the subject matter taught to the control group. This tends to suggest that sequencing instruction may lead to high levels of cognitive achievement especially in mathematics.

The studies of Abadom (1993) and Adeleke (2007) support Bloom's (1976) theory that majority of the variation in school learning is directly determined by Sequence of instruction. Abadon (1993) further explains that if students come into learning situations with adequate levels of Cognitive entry Characteristics (CEC), virtually all students can attain a high degree of learning with little variation in their learning outcomes and that under this situation aptitude ceases to predict achievement. This position was empirically tested in Abadom's (1993) work where two hundred and forty Associateship Certificate in Education students were used for the study. The subjects were assigned to three treatment conditions to ensure various levels of Cognitive Entry Characteristics. These are experimental group 1 (high levels of CEC), experimental group 2 (CEC present but not necessarily to mastery level) and the control group receiving conventional instruction. The content of instruction was factorization. At the beginning of the study, the student's entry measures on aptitude and previous knowledge were taken. At the end of the unit on factorization, a post achievement test was administered. She found that Enhancement of Cognitive Entry Characteristics using Learning Hierarchy lead to high levels of Cognitive achievement and the mean scores of experimental group 1, 2 and control were 78.7%, 53.3% and 49.9% respectively on the achievement test. She also found that the difference between the experimental group 1 (High Level of CEC) and the other groups were significant (P<0.001). But the difference between the experimental group 2 (moderate CEC) and the control group was not significant at 0.05 alpha level. Her finding also supports Bloom's (1976) proposition on the efficacy of CEC when enhanced in producing students' better cognitive achievement. Both Oyedeji, (1987) and Abadom, (1993) based their studies on Secondary School Algebra, but this study sought to Validate Learning Hierarchy that will involve sufficient CEC on Bearing as a topic in mathematics. Why bearing and not any other topic?

Bearing is an aspect of Geometry where majority of students performed poorly from year to year (WAEC chief examiners' reports, 1997, 1999, and 2000).Geometry is an essential part of mathematics. Unfortunately, according to evaluations of mathematics learning, such as the National Assessment of Educational Progress (NAEP), college grade two students in Alexandria fail to understand basic geometric concepts and develop adequate geometric problem-solving skills (Carpenter, Thomas, Mary, Corbitt, Henry, Kepner, Mary, Lindquist, and Robert, Reys, 1980; Fey, James, William, Atchison, Richard, Good,

Kathleen, Jerry, Mary, Kantowski, Linda, and Rosen, 1984; Kouba, Vicky , Catherine, Brown, Thomas, Carpenter, Mary, Lindquist, Edward, Silver, Jane and Swafford, 1988). This poor performance may be due, partly, to the lack of cognitive entry characteristics which focus on recognizing and naming geometric shapes and learning to write the proper symbols for simple geometric concepts (Carpenter et al. [1980]: Flanders [1987]). In contrast, it is believed that elementary geometry should be the study of objects, motions, and relationships in a spatial environment (Clements and Battista 1986). First, students' experiences with geometry should emphasize informal study of physical shapes and their properties and have as their primary goal the development of students' intuition and knowledge about their spatial environment. Subsequent experiences should involve analyzing and abstracting geometric concepts and relationships in increasingly formal settings. This is necessary to equip them adequately with cognitive entry characteristics needed to achieve meaningfully in geometry topics. Based on this background, this study sought to validate Learning Hierarchy, statistically adequate to enhance students' achievement in Bearing.

## **Statement of Problem**

Mass failure Mathematics is being recorded yearly in both West African Examinations Council (WAEC) and National Examinations Council (NECO). Several attempts have being made by researchers in the past to look at the root cause of the problem. Some investigated Instructional strategies, Learning materials and Learners' psycho socio variables that account for variation in students' achievement in mathematics. It appears sufficient attention has not been given to the way teachers arrange their instructional content to support learning. Arranging instructional units sequentially to enhance achievement in school subjects especially mathematics goes beyond paper and pen activities. It requires analytic approach that will establish the links and the magnitude of support they give to one another. Thus, this study was carried out to validate hierarchy of instructional content adequate for effective teaching of bearing in mathematics.

# **Research questions**

The questions below were raised to direct research activities in this study.

- 1. What is the hypothesized Learning Hierarchy for instructional activities on Bearing?
- 2. What Units of instruction are valid for enhancing student achievement in Bearing

## Methodology

#### Design

This study is a survey type. An ex-post facto approach was used for the identification of CEC for learning bearing since none of the independent variables was manipulated

The procedures for hypothesizing the links adopts the format of American Instructional Design Project (IDP) (2005) on identification of Cognitive Entry Characteristics (CEC). IDP (2005) stipulates that the designer must identify CEC that must be passed along to the learners with the target task using procedural analysis or flowcharts or combination of the two if appropriate for the content. This study used the hierarchy of CEC as the flowchart. The flowchart is presented in the Figs.1. Units 1 to unit 8 m Fig. 1 are the hypothesized cognitive entry characteristics (CEC) while unit 9 consist the target task that is distances, sizes of angles and bearing.

# Sample

Three Local Government Areas (LGA) were randomly selected from the five existing ones in Ibadan metropolis. Stratified sampling was also employed in which the selected LGAs formed the strata. Ten schools were selected from the three clusters using the method of sampling proportion to size that is the number of eligible co-educational senior secondary schools in each Stratum (selected LGA). An intact science class was randomly selected and used from each of the selected schools. Table 1 presents the summary of the distribution of the selected schools as well as the students for the study.

Table	1.	Distribution	of	the	Selected	Schools	and	students	for	the
	S	urvey								

Ibadan LGA	No. of co- educational Senior Sec. schools	No. of co-educational sec. sch. selected for the survey	No. of Students selected
North	23	4	219
North East	11	3	152
South West	19	3	121
Total	53	10	492

Source: Planning Research and Statistics Department- Statistics Unit Ministry of Education Oyo State.

#### Instrumentation

Two different types of test were used to gather data for this study. They are:

- (i) Diagnostic Tests.
- (ii) Mathematics Achievement Test (MAT)

## Diagnostic Test

There are eight diagnostic tests used for the study. Each is a 10-item formative test of 4 options scale that was used to measure students' achievement in each of the units that constitute that hypothesized learning hierarchy. These units are: Fraction, Decimal and Algebraic Fraction, Algebraic process, Angles and triangle, Trigonometry, Specifying bearing, Presentation of bearing with diagram, Cosine rule and Sine rule. The tests were constructed by the researcher.

Mathematics Achievement Test (MAT) – This instrument was constructed and validated by the researcher. It consists of 20 items of multiple-choice type. The reliability coefficient was established using Kuder Richardson formula 20. The reliability coefficient and difficulty index (p) of the instrument were 0.8 and 0.4 respectively. A sample of 119 SSIII students similar to target sample from co-educational secondary schools in Ibadan metropolis who have completed bearing in

their mathematics syllabus were used for the test Reliability and item analyses of MAT.

# **Data Analysis**

Task analysis was used to establish links among subunits on thee hierarchy correlation coefficients among the topics in the hierarchy were established using Pearson product Moment Correlation Analysis.

# Results

# **Research Question One**

What is the hypothesized Learning Hierarchy for instructional activities on Bearing?

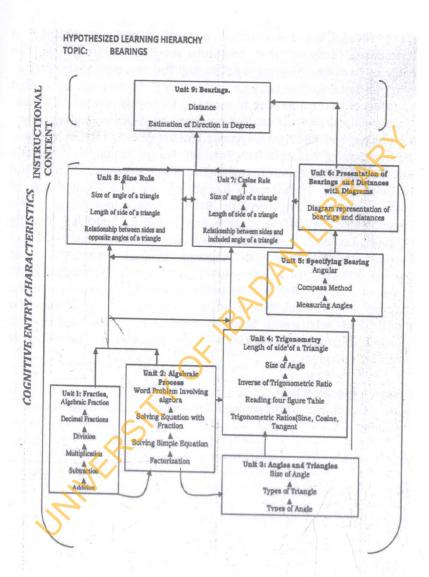


Fig 1 reveals the hypothesized units that may be included in instructional activities that constitute learning hierarchy that can enhance student achievement in Bearing. The first eight units serve as hypothesized Cognitive Entry Characteristics (CEC) that may be needed by students to learn Bearing to mastery. These Hypothesized CEC are: Fraction (Algebraic Fraction, Decimal Fractions, Division, Multiplication, Subtraction and Addition), Algebraic Process (Word Problem Involving algebra, Solving Equation with Fraction, Solving Simple Equation and Factorization), Angles and Triangles (Size of Angle, Types of Triangle and Types of Angle), Trigonometry (Length of side of a Triangle, Size of Angle, Inverse of Trigonometric Ratio, Reading four figure Table, Trigonometric Ratios-Sine, Cosine and Tangent), Specifying Bearing (Angular, Compass Method and Measuring Angles), Presentation of Bearings and Distances with Diagrams Diagram representation of bearings and distances). Cosine Rule (Size of angle of a triangle, Length of side of a triangle. Relationship between sides and included angle of a triangle), and Sine Rule(Size of angle of a triangle, Length of sides of a triangle and Relationship between sides and opposite angles of a triangle). The major learning task is Bearing (Distance and Estimation of Direction in Degrees).

# **Research Question Two**

What Units of instruction are valid for enhancing student achievement in Bearing.

Table 1: Zero order Correlation Coefficients.

Correlation	Correlation Coefficient (r)	Decision
r <sub>12</sub>	.556**	S
r <sub>13</sub>	.444**	S
r <sub>14</sub>	.50**	S
r <sub>15</sub>	.43**	S
r <sub>16</sub>	.277**	S
r <sub>17</sub>	.194**	S
r <sub>18</sub>	.273**	S
r <sub>19</sub>	.204**	S
r <sub>23</sub>	.499**	S
r <sub>24</sub>	.512**	S
r <sub>25</sub>	.409**	S
r <sub>26</sub>	.299**	S
r <sub>27</sub>	.274**	S
r <sub>28</sub>	.258**	S
r <sub>29</sub>	.283**	S
r <sub>34</sub>	.508**	S
r <sub>35</sub>	.397**	S
r <sub>36</sub>	.409**	S
r <sub>37</sub>	.218**	S
r <sub>38</sub>	.265**	S
r <sub>39</sub>	.223**	S
r <sub>45</sub>	.376**	S
r <sub>46</sub>	.399**	S
r <sub>47</sub>	202**	S
r <sub>48</sub>	299**	S
r <sub>49</sub>	.290**	S
r <sub>56</sub>	.338**	S
r <sub>57</sub>	.146**	S
r <sub>58</sub>	.192**	S
59	.308**	S
67	.234**	S
68	.295**	S
69	.276**	S
78	.244**	S
79	.259**	S
89	.222**	S

\*\* = Correlation is significant at the 0.01 level (2 - tailed.

S⇒Significant

# Link is significant when $r_{ij}$ is significant at 0.05.

Table 1 shows that unit 1, fraction is significantly related to the other seven cognitive entry characteristics (Algebraic Process, r=.556\*\*; Angles and Triangles, r=..444\*\*; Trigonometry, r=.50\*\* Specifying Bearing, r=.43\*\*; Presentation of Bearings and Distances with Diagrams, r=.277\*\*; Cosine Rule, r=.194\*\* and Sine Rule, r=.273\*\*) and the major learning task, Bearing, r=.204\*\*.

Similarly, Algebraic Process is found to be significantly related to other six cognitive entry characteristics (Angles and Triangles, r=.499\*\*; Trigonometry, r=.512\*\* Specifying Bearing, r=.409\*\*; Presentation of Bearings and Distances with Diagrams, r=.299\*\*; Cosine Rule, r=.274\*\* and Sine Rule, r=.258\*\*) and the major learning task, Bearing, r=.283\*\*.

Angles and Triangles is another topic in the hypothetical hierarchy found to be significantly related to other five Cognitive entry characteristics (Trigonometry, r=.508\*\*; Specifying Bearing, r=.397\*\*; Presentation of Bearings and Distances with Diagrams, r=.409\*\*; Cosine Rule, r=.218\*\*; and Sine Rule, r=.265\*\*) and the major learning task, Bearing, r=.223\*\*

Trigonometric also is found to be significantly related to other four Cognitive entry characteristics (Specifying Bearing, r=.376\*\*; Presentation of Bearings and Distances with Diagrams, r=.399\*\*; Cosine Rule, r=.202\*\*; and Sine Rule, r=.299\*\*) and the major learning task, Bearing, r=.290\*\*

Specifying Bearing is found to be significantly related to other three Cognitive entry

Characteristics (Presentation of Bearings and Distances with Diagrams, r=.338\*\*, Cosine Rule, r=.146\*\*; and Sine Rule, r=.192\*\*) and the major earning task, Bearing, r=.308\*\*.

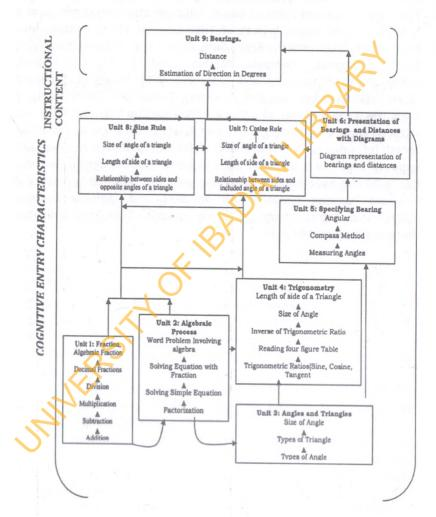
Presentation of Bearings and Distances with Diagrams as a topic in Mathematics is found to be significantly related to other two Cognitive entry characteristics (Cosine Rule, r=.234\*\*; and Sine Rule, r=.295\*\*) and the major learning task, Bearing, r=.276\*\*.

Cosine rule and Sine Rule are significantly related (r=.244\*\*) and both are significantly related to bearing (r=.259\*\* and .222\*\* respectively).

Thus, all the hypothesized Units and links on the hierarchy were found to be significant. Meaning that acquisition of sufficient

knowledge on Fraction (Algebraic Fraction, Decimal Fractions, Division, Multiplication, Subtraction and Addition), Algebraic Process (Word Problem Involving algebra, Solving Equation with Fraction, Solving Simple Equation and Factorization), Angles and Triangles (Size of Angle, Types of Triangle and Types of Angle), Trigonometry (Length of side of a Triangle, Size of Angle, Inverse of Trigonometric Ratio, Reading four figure Table, Trigonometric Ratios-Sine, Cosine and Tangent), Specifying Method and Measuring Angles). Bearing (Angular, Compass Presentation of Bearings and Distances with Diagrams (Diagram representation of bearings and distances), Cosine Rule (Size of angle of a triangle, Length of side of a triangle, Relationship between sides and included angle of a triangle), and Sine Rule(Size of angle of a triangle, Length of sides of a triangle and Relationship between sides and opposite angles of a triangle) leads to better achievement in Bearing. Hence all the hypothesized Units and links are retained to have the validated learning hierarchy for teaching and learning Bearing, mathematics topics identified to be difficult. Thus, the validated Hierarchy is presented as Fig 2.

# VALIDATED LEARNING HIERARCHY TOPIC: BEARINGS





## Discussion

This study, shows that possession of adequate levels of Cognitive entry characteristics leads to high cognitive achievement in mathematics. This is in agreement with Bloom's (1974, 1981) theory, Abadom's (1993) and Adeleke's (2007) findings. The students that performed better in the units identified to be entry characteristics equally performed better in the major learning task. Adeleke (2007) found out that the highly enhanced Cognitive entry characteristics group performed better than students in partially enhanced CEC and the control group. This reveals the efficacy of CEC.

Sequencing learning tasks hierarchically leads to some improvement in performance. This finding is in agreement with Mason (2005) that learning experiences at lower level are basic pre – requisite for learning formal geometric concepts. However the sequencing of learning tasks hierarchically can be complemented with an appropriate remediation strategy to promote better achievement among the learners. Abadom (1993) aptly summarizes this finding in her assertion that presenting learning tasks hierarchically is a necessity but however not sufficient condition for high levels of cognitive achievement. She went further to say that, it would seems that if the prerequisite tasks have not been learned to a high enough level, they will not make much impact on the summative achievement test. This finding provides some explanation on the learning of geometry. The sequence of presentation of learning materials assists learners build competence to cope with higher learning tasks

Based on the findings of this study, it can be said that Bloom's Theory of school learning is applicable to the learning of geometry in Secondary School especially with respect to cognitive achievement. That is to say that when they come into a learning situation with high levels of necessary cognitive entry characteristics, they will attain high levels of cognitive achievement. It would seems that any student with learning difficulties in topics that make up CEC (Fraction, decimal and Algebraic fraction, Algebraic Process, Angles and triangle, Trigonometry, Specifying Bearing, presentation of bearing with diagram, cosine rule and Sine rule) may not be able to solve problems on bearing and distances adequately. Abadom's (1993) explanation on the relationship between CEC and cognitive achievement paints a plausible picture of what goes on in the teaching learning situation. In her view:-

The partially enhanced CEC and control groups had a more complex learning situation. Many of them had to learn the process and figure out what was being done when each of those pre requisite skills was being brought into the solution of the problem. From the beginning, too many of the students in the two groups had more learning difficulties as they progress in the target learning tasks. The misunderstanding or difficulty encountered with any of the sub – skills or process further complicated the learning.

This explains the reason while positive relationships exist among the CECs and finally with the criterion task, bearing and distances.

# Recommendations

The findings of this study inform the following recommendations:

- Teachers' responsibilities go beyond presentation of instructional content but sequencing it to support learning. Hence, teachers (especially mathematics teachers) should prepare their instructional content to include necessary Cognitive Entry Characteristics which should be sequenced to support learners achieve significantly in any target learning task.
- 2. Experts in Pedagogy and Instructional contents should be engaged from time to time by Teachers' employers government, Missions and Individuals) in organizing Workshops and Seminars on structuring of instructional content. This is needful to assist every teacher in preparation dissemination of instructional content that yields better achievement in school subjects especially, mathematics.
- The current curriculum that is in use in the secondary schools should be reviewed to include necessary CECs.
- 4. School Inspectors and Supervisors should not be left out in knowledge updates. They should be trained on the efficacy of sequencing instructional content. This will equip them sufficiently to assist deficient teachers while on field.

- 5. Sequencing of learning tasks hierarchically should be supported with appropriate remediation strategy to enhance better achievement among the learners.
- 6. Examining Bodies such WAEC, NECO etc should make use of the findings of this study while preparing Mathematics syllabus for schools. They should make sure that topics are arranged sequentially since some teachers can use such syllabus to teach

## Conclusion

All students in Nigeria schools need to have the opportunity to engage in learning experiences that enhance mastery of educational goals and standards. Knowledge of mathematics and the ability to apply mathematical skills will not make all the students mathematicians later in life but support them to solve problems especially those that involve geometrical manipulation, basic operations (addition, subtraction, and multiplication, division) and everyday calculations. These can be actually possible if solid foundation for success in Mathematics is laid by teachers in schools by sequencing instructional content to foster effective learning.

## References

- Abadom, G. N. (1993). Effect of Enhancement of Cognitive Entry Characteristics on the Predictive Validity of a Mathematics Aptitude Test. An Unpublished Ph.D. Thesis. University of Dadan 24 – 57
- Adeleke, J.O. (2007) Identification and Effect of Cognitive Entry Characteristics on Students' Learning Outcomes in Bearing In Mathematics. An Unpublished PhD. Thesis University of Ibadan.
- Bloom, B. S. Madaus, G.F. and Hastings, J.T. (1981). Evaluation to Improve Learning, Mc-Graw-Hill. Book Company, New York, 174-176.
- Bloom, B.S. (1974). "Time and Learning" America Psychology, 29.
- Bloom, B.S. (1976). Learning for Mastery. *Evaluation Comment* vol.1 pg.2

Bloom, B.S. (1981). All our Children Learning. New York: McGralo-Hill.

Carpenter, Thomas P. Mary K. Corbitt, Henry S. Kepner, Mary M. Lindquist, and Robert E. Reys. 1980. "National Assessment." In Mathematics education Research: Implications for the *80s*, edited by Elizabeth Fennema. Alexandria, Va.: Association for Supervision and Curriculum Development,.

- Clements, D. and Battista, M. 1992. "Geometry and Spatial Reasoning." In Clements, Douglas H., and Michael T. Battista. "Geometry and Geometric Measurement." The Arithmetic Teacher33 (February 1986):29-32.
- Fey, J., William F. Atchison, R. A., Good, M. Kathleen Heid, Jerry Johnson, Mary G. Kantowski, and Linda P. Rosen. Computing and Mathematics: The Impact on Secondary School Curricula.College Park, Md.: University of Maryland, 1984.
- Flanders, James R. "How Much of the Content in Mathematics Textbooks is New?" Arithmetic Teacher 35. September 1987. 18-23
- Kouba, Vicky L. Catherine A. Brown, Thomas P. Carpenter, Mary M. Lindquist, Edward A. Silver, and Jane O. Swafford. "Results of the Fourth NAEP Assessment of Mathematics: Measurement, Geometry, Data Interpretation, Attitudes, and Other Topics. Arithmetic Teacher33 (May 1988):10-16. Language, 16, 37 – 55.
- Mason, M. (2005). The van Hiele Levels of Geometric Understanding. http://www.coe.tamu.edu/~rcapraro/Graduate\_Courses/EDCI 624 625/EDCI 624(CD/literature/van Hiele Levels
- Oyedeji, O.A. 1987. Empirical Validation of a Learning Hierarchy in Mathematics and the Effects of its Instructional use on Students' Learning Outcomes. Unpublished Ph.D. Thesis. University of Ibadan.
- West Africa Examination Council's Chief Examiners' reports. (1997, 1999, and 2000).

African Journal of Educational Management (AJEM) invites papers from the following aspects of education:

- (i) Economics of Education
- (ii) Educational Administration and Supervision
- (iii) Educational Statistics and Management Information System (MIS)
- (iv) Human Resources Development (HRD)
- (iv) Policy and Planning of Education
- (v) General Education

AJEM is an international journal of educational management, the publication of which started in 1983, with the following guidlines:

- 1. All papers should be prepared in the latest edition of American Psychological Association (APA)Bibliographical style.
- 2. Abstracts should not be more than 100 words.
- 3. No paper should be more than fifteen (15) pages including references.
- 4. The paper should be typed (double spaced) on 8 <sup>1</sup>/<sub>2</sub>" x 11"(A4).
- 5. Two copies of the manuscript should be submitted to the Editor.
- 6. Articles are accepted throughout the year.

Awemark Publishers Tel: 0803 3596 818 e-mail: awemakin@gmail.com